

MV0-D2048x1088-C01-3D06-768-G2

The camera series MV0-D2048x1088(I/C)-C01-G2 is based on the CMOSIS CMV2000 V3 CMOS image sensor

Features

- CMOSIS CMV2000 V3 image sensor
- 2048 x 1088 pixel resolution
- Good NIR spectral response
- Suitable for standard and low light applications
- Up to 18540fps @ full resolution
- Global shutter

- Available in monochrome, NIR and color
- Extended sensor and camera features
- Up to 10bit greyscale resolution
- Boardlevel and OEM solution available
- GigEVision interface (PoE)







www.photonfocus.com 1/5

Quantum Efficiency Image Sensor

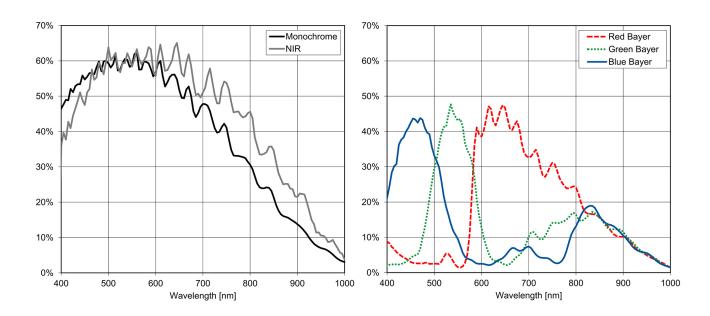


Image Sensor Specifications

Manufacturer / Type	CMOSIS, CM	CMOSIS, CMV2000		
Technology	CMOS	CMOS		
Optical format	2/3"	2/3"		
Optical diagonal	12.75mm	12.75mm		
Resolution	2048 x 1088	2048 x 1088		
Pixel size	5.5µm x 5.5µ	5.5µm x 5.5µm		
Active optical area	11.26mm x 5	11.26mm x 5.98mm		
Dark current	125e-/s	1200 / 0		
Read out noise		13e-		
Full well capacity / SNR	11ke- / 105:1	11ke- / 105:1		
Spectral range	Monochrom	Monochrome: < 330 to 930nm (to 10% of peak responsivity)		
	NIR:	< 330 to 970nm (to 10% of peak responsivity)		
	Color:	< 380 to 670nm (to 10% of peak responsivity)		
Responsivity	Monochrom	Monochrome: 943 x 10 ³ DN / (J/m ²) @ 540nm / 8bit		
	NIR:	854 x 10 ³ DN / (J/m ²) @ 850nm / 8bit		
	Color:	734 x 10 ³ DN / (J/m ²) @ 540nm / 8bit		
Quantum Efficiency	Monochrome: > 57%			
	NIR:	> 60%		
	Color:	> 45%		
Optical fill factor	TBD			
Dynamic range	60dB			
Characteristic curve	Linear, Piece	Linear, Piecewise linear		
Shutter mode	Global shutte	Global shutter		

www.photonfocus.com 2/5

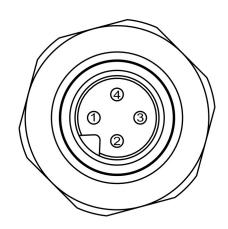
Camera Specifications

Interface		
Frame rate	18540fps	
Pixel clock	80MHz	
Camera taps	2	
Greyscale resolution	8Bit / 10Bit	
Fixed pattern noise (FPN)	< 1DN RMS @ 8Bit	
Exposure time range	6µs - 349ms	
Analog gain	yes	
Digital gain	0.1 to 15.99 (FineGain)	
Trigger Modes	Free running (non triggered), external Trigger, SWTrigger	
Features	Configurable region of interest (ROI), Up to 8 regions of interest (MROI),	
	Decimation in y-direction, 2 look-up tables (12-to-8Bit) on user-defined	
	image region (Region-LUT), Constant frame rate independent of exposure	
	time, Crosshairs overlay on the image, Temperature monitoring of camera,	
	Camera informations readable over SDK, Ultra low trigger delay and low	
	trigger jitter, Extended trigger input and strobe output functionality, Status	
	line in picture, with Shaft Encoder	
Operation temperature / moisture	0°C + 50°C / 20% 80%	
Storage temperature / moisture	-25°C 60°C / 20% 95%	
Power supply	supply PoE (compliant according to IEEE 802.3af standard Class: 2)	
Power consumption	< 4.2W	
Lens mount	int C-Mount	
I/O Inputs	1x Opto-isolated	
I/O Outputs	1x Opto-isolated	
Dimensions	30 x 30 x 53mm³	
Mass	75g	
Connector I/O (Power)	Binder 4-pole (mating plug M5 x 0.5, Series 707)	
Connector Interface	X-coded M12	
Conformity	CE / RoHS / WEEE	
IP Code	IP40	

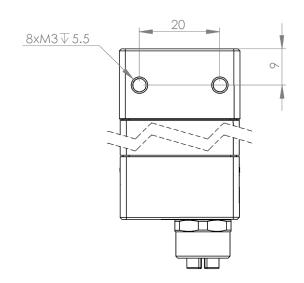
www.photonfocus.com 3/5

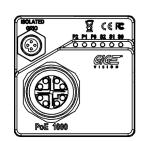
Connectors

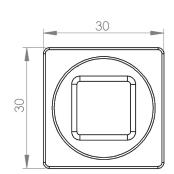
Pin	I/O Type	Name	Description
1		ISO_IN	Trigger input (opto-isolated)
2	PWR	ISO_GND	I/O GND 0V
3	0	ISO_OUT	Strobe output (opto-isolated)
4	n.a.	Reserved	Do not connect

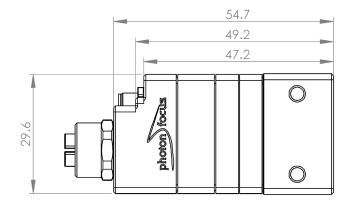


Dimensions









www.photonfocus.com 4/5

MV0-D2048x1088-C01-3D06-768-G2

Explanation

DN DigitalNumber (equals to LSB)

e Electrons

Order Information

MV0-D2048x1088-C01-3D06-768- BW model G2-8

Compatibility







Photonfocus AG
Bahnhofplatz 10
CH-8853 Lachen SZ
Switzerland

Phone: +41 55 451 00 00 www.photonfocus.com info@photonfocus.com

www.photonfocus.com 5/5